Specifications

Model	87486	
Colour	Black	
Capacity	170ml/5.75 fl oz	
Run Time	Up to 6 hours	
Features	Continuous / On / Off, 3 changing LED Lights Red, Green, Blue	
Coverage	1000 sq. ft.	
Rated Power	12W	
Adapter Power	100-240V AC	

Troubleshooting

SYMPTOM	CAUSE	SOLUTION
No mist	Unit is out of water	Add additional water.
No mist or little mist	Unit needs to be cleaned; oils are clinging to ceramic disc or sensor	Clean unit as advised in instructions with clean water and clean ceramic disc/sensor with brush or swab.
	Water level is higher than max level line	Clean unit and add water ½ way to fill line and additional water after getting mist.
		Remove excess water and restart the diffuser.
Blinking Lights	Water level indicator is dirty	Clean unit as advised, making sure to swab the sensor/disc inside the bottom of the unit.
Unit will not stop running even though empty	Unit is out of water	Clean unit as advised, making sure to swab the sensor/disc inside the bottom of the unit.
No misting and unit is spraying water	Water level indicator is dirty	Change to warmer water.

CAUTION: Keep away from children and pets.

nowfoods.ca/essential-oils This diffuser has a 1-year manufacturer guarantee Customer Service: 888-548-0040 DO NOT RETURN TO RETAILER

Manufactured for NOW Foods, 60108 USA Imported & Distributed by/Importé et distribué par: Puresource, Guelph, ON N1H 6J3 Canada nowfoods.ca

Code 87486 V 2023-07-26



Essential Oil Info

NOW[®] Essential Oils are genuine reflections of the botanicals from which they're derived. When properly diffused, these botanical extracts can encourage wellness, tranquility and even inspiration. Our essential oils are highly concentrated and identity verified to ensure quality. We use only fresh botanicals bursting with vitality and beneficial compounds. Strict attention to detail, meticulous extraction methods, and a focus on safety and purity are what set NOW[®] Essential Oils apart from other essential oils. We take the necessary steps to ensure our oils are brought to you in a manner that's scientifically and environmentally responsible.



For more information visit nowfoods.ca/essential-oils.



Metal Touch Diffuser

Instructions & Care



nowfoods.ca



Essential Oil Recipes

Add the following oils to a diffuser and enjoy:

Balancing Blends

Dailv Balance 2 drops of NOW[®] Geranium Oil 2 drops of NOW[®] Rose Absolute Oil 2 drops of NOW[®] Clary Sage Oil

Mind Ease

3 drops of NOW[®] Lavender Oil 3 drops of NOW[®] Peppermint Oil 3 drops of NOW® Chamomile Oil

Purifying Blends

Purifving Room 1 drop of NOW[®] Tea Tree Oil 1 drop of NOW[®] Grapefruit Oil 8 drops of NOW[®] Lemon Oil

Spring Cleaning

6 drops of NOW[®] Lemongrass Oil 3 drops of NOW[®] Lemon Oil 1 drop of NOW[®] Eucalyptus Oil

Uplifting Blends

Orange You Delightful 2 drops of NOW® Orange Oil 5 drops of NOW® Vanilla Concentrate Oil

Eneraizina

1 drop of NOW[®] Peppermint Oil 1 drop of NOW® Rosemary Oil 2 drops of NOW[®] Cinnamon Oil

Relaxing Blends

Peace of Mind 5 drops of NOW® Lavender Oil 3 drops of NOW[®] Chamomile Oil

Calming Night

3 drops of NOW[®] Cypress Oil 3 drops of NOW® Lavender Oil 3 drops of NOW[®] Marjoram Oil

Romance Blends

Love is in the Air

1 drop of NOW[®] Patchouli Oil 3 drops of NOW[®] Jasmine Absolute Oil 5 drops of NOW[®] Geranium Oil

Things are Just Rosey

1 drop of NOW[®] Geranium Oil 10 drops of NOW® Rose Absolute Oil

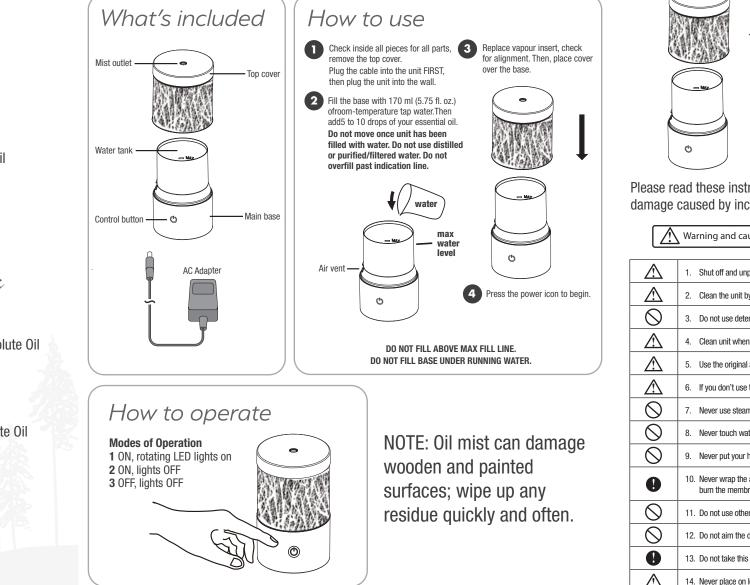
Congratulations on your purchase of NOW[®] Solutions Ultrasonic Metal Touch Oil Diffuser designed for indoor use only. Please read the instructions carefully before using.

How it works

The NOW® Solutions Ultrasonic Metal Touch Oil Diffuser uses high frequency ultrasonic technology that vibrates water inside the unit, creating an ultra fine mist. When essential oils are added, they are immediately dispersed into the air providing healthful benefits and helping to jonize the air.

How to clean

Turn off the unit and disconnect the power plug. Lift off the top cover and empty any water remaining in the water tank. Please empty any remaining water from the unvented side of the unit, into the sink.



For more recipe ideas visit nowfoods.ca

We recommend that you clean your NOW[®] Solutions Ultrasonic Metal Touch Oil Diffuser every time you change oils. Oils are corrosive, and over time they build up on the ceramic parts. To ensure long life for your diffuser, follow these simple cleaning and maintenance instructions:



 Only use clean water at room temperature to fill the water tank.

• Rinse the water tank and wipe it dry with a clean cloth every time you use a different type of essential oil.

- Use a damp cloth to clean the exterior of the unit.
- Use a cotton swab or brush to clean the ceramic disc.
- Keep water from entering the vent
- Do not move once unit has been filled with water.
- Do not use detergents, solvents or abrasive agents to clean the diffuser unit.
- Disconnect the diffuser unit from power before cleaning.
- . Use the diffuser unit on a dry and even surface.
- Make sure that water or oil doesn't go through the Air Vent

Please read these instructions carefully before using. Manufacturer accepts no liability for damage caused by incorrect use of the NOW® Solutions Ultrasonic Metal Touch Oil Diffuser.

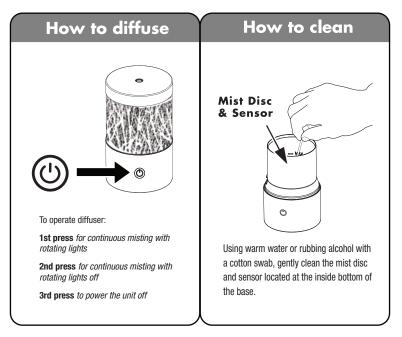
Itions No allowed actions Strictly prohibited			
lug the power before cleaning			
rinsing the water tank and wiping it dry with a clean cloth			
gents or abrasive agents to clean the diffuser unit			
changing to a different oil			
adapter provided by the manufacturer			
he device for a long time, unplug and pour water out			
ned water or very cold water			
er level sensor to avoid product hitting other objects			
and above the ceramic disc when product is working, as this could cause pain and damage to the machine			
adaper with a cloth or paper, etc. Otherwise, it cannot dissipate heat normally and may cause deformation and ane from a short circuit. Never touch the adapter with wet hands			
liquids except for water & drops of essential oil			
evice at walls, ceilings, furniture surfaces as excess moisture could cause water damage			
unit apart exposing electrical parts			
ose fabric that can block air flow and prevent the unit from misting and ventilating properly			





Ultrasonic Metal Touch Oil Diffuser

For maintenance and precautions please see instruction manual.



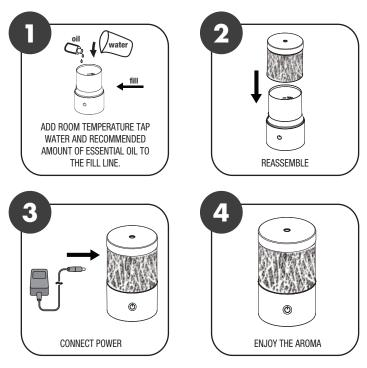
nowfoods.ca/essential-oils

This diffuser has a 1-year manufacturer guarantee Customer Service: 888-548-0040 DO NOT RETURN TO RETAILER



Ultrasonic Metal Touch Oil Diffuser

QUICK START ASSEMBLY



For maintenance and precautions please see instruction manual.